The survey was conducted from March 15 to April 11, 2021.

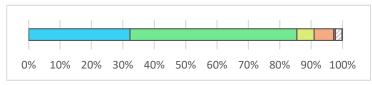
All certificated staff were invited to complete a survey for the primary school where they work.

Of the 1,582 survey invitations sent to certificated staff, 741 surveys were returned. 741/1,582 provides an official response rate of 47%

	Survey	Surveys	Resp.
School	Responses	Sent	Rate
Elementary Schools	597	1,304	46%
Middle Schools	206	560	37%
High Schools	241	743	32%
6-12 Magnet Schools	43	94	46%
Alternative Schools	55	119	46%
Total	1,142	2,820	40%

#### The school staff believes that all students can be successful in

school



Strongly Agree		32%	368
Agree		53%	607
Neither Agree no	or Disagree	6%	63
Disagree		6%	71
Strongly Disagree	e	1%	6
Dont Know		2%	24
Not Applicable		0%	2
Total			1141

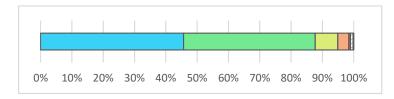
# Helping students meet challenging academic goals is a primary focus of this school

											2
0	%	10%	20%	30%	40%	50%	60%	70%	80%	90%	100%

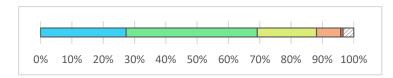
# Members of the school community value differences between people and groups

										2
0%	10%	20%	30%	40%	50%	60%	70%	80%	90%	100%

#### The school staff is welcoming to all students and families



#### I regularly invite parents to participate or provide input



Strongly Agree	31%	356
Agree	49%	555
Neither Agree nor Disagree	9%	106
Disagree	7%	85
Strongly Disagree	1%	11
Dont Know	2%	19
Not Applicable	0%	5
Total		1137

	Strongly Agree	31%	351
	Agree	45%	515
•	Neither Agree nor Disagree	14%	162
	Disagree	6%	66
	Strongly Disagree	2%	19
Ø	Dont Know	2%	25
	Not Applicable	0%	3
	Total		1141

	Strongly Agree	46%	521
	Agree	42%	480
	Neither Agree nor Disagree	7%	82
	Disagree	4%	40
	Strongly Disagree	1%	6
2	Dont Know	1%	10
	Not Applicable	0%	2
	Total		1141

Strongly Agree	27%	202
Agree	42%	310
Neither Agree nor Disagree	19%	140
Disagree	8%	57
Strongly Disagree	1%	6
Not Applicable	3%	25
Total		740

### Students are comfortable approaching adults with personal or

academic concerns

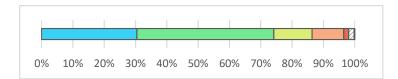
		1								1	
											Z
(	)%	10%	20%	30%	40%	50%	60%	70%	80%	90%	100%

#### Strongly Agree 19% 139 Agree 57% 424 Neither Agree nor Disagree 16% 117 Disagree 4% 26 Strongly Disagree 7 1% Dont Know 3% 22 Not Applicable 1% 4 Total 739

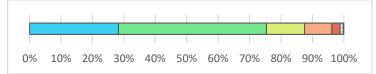
# The school staff provide ample opportunities for students to get additional help with their schoolwork

									2
0% 10%	20%	30%	40%	50%	60%	70%	80%	90%	100%

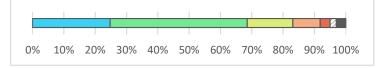
#### My school has a clear definition of respect



# My school communicates practices and updates on a consistent basis



# My school provides opportunities for educator input on practices



Strongly Agree	31%	226
Agree	46%	343
Neither Agree nor Disagree	13%	97
Disagree	6%	42
Strongly Disagree	2%	12
Dont Know	2%	16
Not Applicable	0%	3
Total		739

	Strongly Agree	30%	337
	Agree	44%	485
	Neither Agree nor Disagree	12%	135
	Disagree	10%	112
	Strongly Disagree	2%	18
Ø	Dont Know	2%	19
	Not Applicable	0%	2
	Total		1108

	Strongly Agree	28%	313
	Agree	47%	521
	Neither Agree nor Disagree	12%	134
	Disagree	9%	96
	Strongly Disagree	3%	29
Ø	Dont Know	1%	11
	Not Applicable	0%	2
	Total		1106

	Strongly Agree	25%	274
	Agree	44%	484
•	Neither Agree nor Disagree	15%	161
	Disagree	9%	97
	Strongly Disagree	3%	35
2	Dont Know	2%	22
	Not Applicable	3%	33
	Total		1106

#### People have an advantage at VPS due to the color of their skin

										2
0%	10%	20%	30%	40%	50%	60%	70%	80%	90%	100%

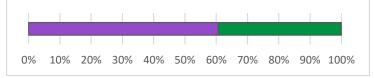
	Strongly Agree	8%	90
	Agree	17%	184
•	Neither Agree nor Disagree	32%	354
	Disagree	17%	188
	Strongly Disagree	11%	116
2	Dont Know	12%	132
	Not Applicable	3%	36
	Total		1100

#### The administrative team communicates a vision for the school

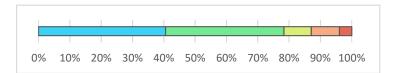
										8
0%	10%	20%	30%	40%	50%	60%	70%	80%	90%	100%

#### Strongly Agree 31% 338 Agree 42% 464 Neither Agree nor Disagree 14% 157 Disagree 8% 90 Strongly Disagree 3% 37 Dont Know 1% 14 $\mathbb{Z}$ 1% Not Applicable 6 Total 1106

# Have you had an issue or concern to discuss with an administrator this year?



#### The administrator responded to my concerns



# I am able to talk with a member of the administrative team when I need to

0%	10%	20%	30%	40%	50%	60%	70%	80%	90% 100	0%

No	61%	669
Yes	39%	435
Total		1104

Strongly Agree	41%	176
Agree	38%	164
Neither Agree nor Disagree	9%	38
Disagree	9%	39
Strongly Disagree	4%	17
Total		434

Strongly Agree	49%	541
Agree	40%	443
Neither Agree nor Disagree	4%	49
Disagree	4%	45
Strongly Disagree	1%	14
Dont Know	0%	3
Total		1095

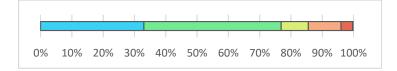
#### The school staff are included in important decisions at this

#### school

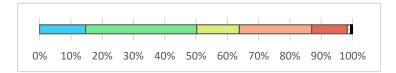
0% 10% 20% 30% 40% 50% 60% 70% 80% 90% 100%											
0% 10% 20% 30% 40% 50% 60% 70% 80% 90% 100%											2
0% 10% 20% 30% 40% 50% 60% 70% 80% 90% 100%											
	0%	10%	20%	30%	40%	50%	60%	70%	80%	90%	100%

Strongly Agree	20%	216
Agree	37%	410
Neither Agree nor Disagree	18%	199
Disagree	16%	177
Strongly Disagree	6%	61
Dont Know	3%	29
Not Applicable	0%	3
Total		1095

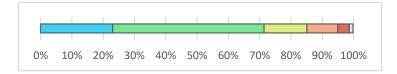
#### The school is clean and well-maintained



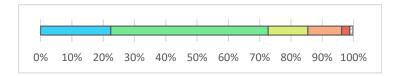
#### Comfortable temperatures are maintained in the classrooms



#### The district does its best to keep the school safe



#### There is adequate training in emergency procedures



Strongly Agree	33%	361
Agree	44%	480
Neither Agree nor Disagree	9%	95
Disagree	10%	114
Strongly Disagree	4%	41
Dont Know	0%	2
Not Applicable	0%	1
Total		1094

	Strongly Agree	15%	161
	Agree	36%	390
	Neither Agree nor Disagree	14%	149
	Disagree	23%	254
	Strongly Disagree	11%	124
Ø	Dont Know	1%	12
	Not Applicable	1%	7
	Total		1097

Strongly Agree	23%	252
Agree	48%	530
Neither Agree nor Disagree	14%	150
Disagree	10%	108
Strongly Disagree	4%	40
Dont Know	1%	13
Not Applicable	0%	2
Total		1095

	Strongly Agree	22%	246
	Agree	50%	552
	Neither Agree nor Disagree	13%	139
	Disagree	11%	118
	Strongly Disagree	3%	29
Ø	Dont Know	1%	11
	Not Applicable	0%	2

## I am satisfied with the efforts the school makes to prevent bullying and harassment

0%	10%	20%	30%	40%	50%	60%	70%	80%	90% 100%	

#### 21% 225 Strongly Agree 489 Agree 45% Neither Agree nor Disagree 17% 183 Disagree 11% 125 Strongly Disagree 3% 28 2 Dont Know 4% 40 5

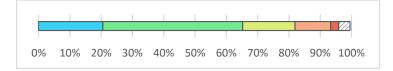
1097

Total

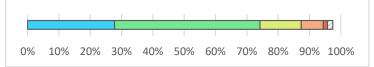
 Not Applicable
 0%
 5

 Total
 1095

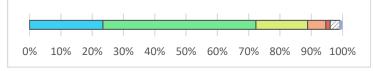
#### My school respects different aspects of my identity



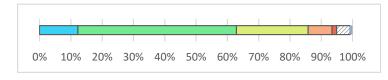
My school provides professional learning opportunities and encourages us to reflect the different cultures identities and experiences in the classroom



# Members of the school community value differences between people and groups



#### Students treat each other fairly



	Strongly Agree	24%	256
	Agree	45%	490
	Neither Agree nor Disagree	19%	203
	Disagree	4%	39
	Strongly Disagree	1%	13
Z	Dont Know	4%	45
	Not Applicable	4%	39
	Total		1085

	Strongly Agree	28%	301
	Agree	46%	503
	Neither Agree nor Disagree	13%	143
	Disagree	7%	76
	Strongly Disagree	1%	15
Ø	Dont Know	2%	18
	Not Applicable	3%	28
	Total		1084

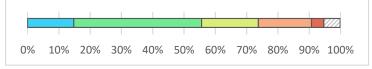
	Strongly Agree	23%	254
	Agree	49%	529
	Neither Agree nor Disagree	17%	179
	Disagree	6%	63
	Strongly Disagree	1%	15
2	Dont Know	3%	34
	Not Applicable	1%	9
	Total		1083

Strongly Agree	12%	133
Agree	51%	549
Neither Agree nor Disagree	23%	248
Disagree	8%	83
Strongly Disagree	1%	16
Dont Know	4%	47

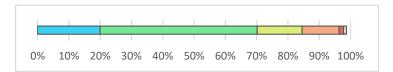
# School staff members treat students fairly

	Not Applicable	1%	8
	Total		1084
	Strongly Agree	25%	269
	Agree	53%	569
	Neither Agree nor Disagree	13%	138
	Disagree	6%	67
	Strongly Disagree	1%	6
$\square$	Dont Know	3%	28
	Not Applicable	0%	5
	Total		1082

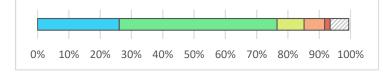
# School staff response is fair and consistent when rules are broken or behavior expectations are not met



#### I feel equipped to recognize signs of trauma and mental illness



# My school has the resources to connect students and families to the appropriate services they need for mental health



#### When students misbehave there are opportunities for them to repair the harm they may have caused the school community



Strongly Agree	15%	105
Agree	41%	291
Neither Agree nor Disagree	18%	129
Disagree	17%	121
Strongly Disagree	4%	28
Dont Know	5%	37
Not Applicable	0%	1
Total		712

	Strongly Agree	20%	214
	Agree	50%	539
	Neither Agree nor Disagree	14%	154
	Disagree	12%	127
	Strongly Disagree	1%	15
Ø	Dont Know	1%	10
	Not Applicable	0%	14
	Total		1073

	Strongly Agree	26%	280
	Agree	50%	540
•	Neither Agree nor Disagree	9%	93
	Disagree	7%	70
	Strongly Disagree	2%	19
	Dont Know	6%	64
	Not Applicable	0%	6
	Total		1072

Strongly Agree	19%	200
Agree	43%	462
Neither Agree nor Disagree	16%	171
Disagree	10%	110
Strongly Disagree	3%	27

2	Dont Know	9%	93
	Not Applicable	0%	10
	Total		1073

#### Appendix A: Response Rates by School Building

	Survey	Surveys	Resp.
School	Responses	Sent	Rate
Anderson	35	74	47%
Chinook	40	70	57%
Eisenhower	24	54	44%
Felida	33	70	47%
Franklin	16	38	42%
Fruit Valley	17	37	46%
Harney	33	70	47%
Hazel Dell	28	44	64%
Hough	30	57	53%
King	32	60	53%
Lake Shore	28	77	36%
Lincoln	17	60	28%
Marshall	29	74	39%
Minnehaha	25	54	46%
Ogden	45	88	51%
Roosevelt	37	76	49%
Sacajawea	32	63	51%
Salmon Creek	21	54	39%
Truman	25	68	37%
Walnut Grove	31	77	40%
Washington	19	39	49%
A   .:	20	02	4.00/
Alki	38	82	46%
Discovery	41	95	43%
Gaiser	33	96	34%
Jason Lee	33	83	40%
McLoughlin	36	112	32%
Jefferson	25	92	27%
Columbia River	52	151	34%
Fort Vancouver	63	200	32%
Hudson's Bay	57	182	31%
Skyview	59	188	31%
LCHS/Flex Acad	10	22	45%
iTech	23	40	58%
VSAA	23	54	37%
V 3AA	20	54	3/%
Fir Grove/Gate	21	44	48%
Lieser	5	8	63%
Other	29	67	43%

Total 1,142 2,820 40%